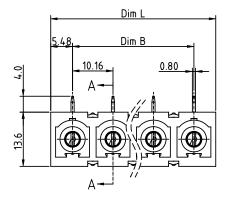
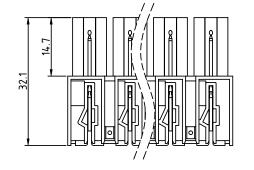


FCIconnect.com

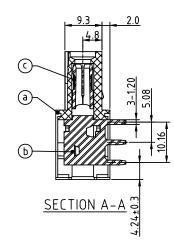
FCi







1



Dim L <u>5.48</u> Dim B (4.24) 10.16 æ 10.16 \oplus (32.1) 5.08 Ø1.70 11 RECOMMENDED P.C.B LAYOUT TOP VIEW

3

Material:

- Item@Terminal(housing):Thermoplastic(UL94-V0)
- Item () Pin: Copper Tin plated
- Item© Wire guard:Stainless Steel

Electrical: cULus/IEC

- Voltage rating: 300V/1000V
- Current rating: 55A/76A
- Withstanding Voltage:1.6 KV / 8 KV
- Operating temperature:-40°C to +115°C
- Soldering temperature:260°C±5°C/5 Sec
- Safety Approval: c Nus

А

N=Number of poles Tolerance Poles ±0.25 2р-6р ±0.35 7p-12p

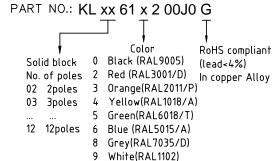
DIMENSION

Dim L

Dim B

N×10.16+0.8

(N-1)×10.16



C Green(RAL6018/U)

mat'l. code						surface tolerance						pro	jection		pro	duc	t fai	mily		TERMI	NAL	BLOCK		
Itr ecn no dr date				e	tolerances unless otherwise specifie						♥덕			title										
						angl	ear near	X.±0 X.X±0					MM			TERMINAL BLOCK PLUGGABLE PCB PLUG.RIGHT ANGLE								
						X•±	1' ^{:=}	X.XX±0.1				sca	le		MOUTING ONTO THE PCB									
					dr	EVIN	ZHONG		050314					dwg	, no			s	heet	1	of 1	size		
						engr	EVIN	ZHONG		050314		FCI			KLxx61x200J0G						A4			
						chr	HANKE FEN		ENG	G 050314 050314		FÇ								A4	\4			
						appd	SH	I JUN							type			CUSTOMER Draw				wing	ing	
sheet		revi	sion	A																				
ind	ex	she	et	1																				
							PDS	5: Re	ev :A	3			ST/	ATU	S:Re	lea	sed		Pri	inted	I: J	ul 01	1.40	1

В

2

JI