

**BF** series Paddle controllers

an APEM Group Company



The BF Series Paddle is the very latest generation in high precision contactless controls. It combines the features of a contactless single axis joystick and a switch in one control. Long trouble-free life is assured with the latest Hall effect technology, providing a range of analog, switched or custom PWM output options. The all-new design with its innovative mechanism and ergonomic styling is specifically designed for robustness, strength and performance.



### **KEY FEATURES**

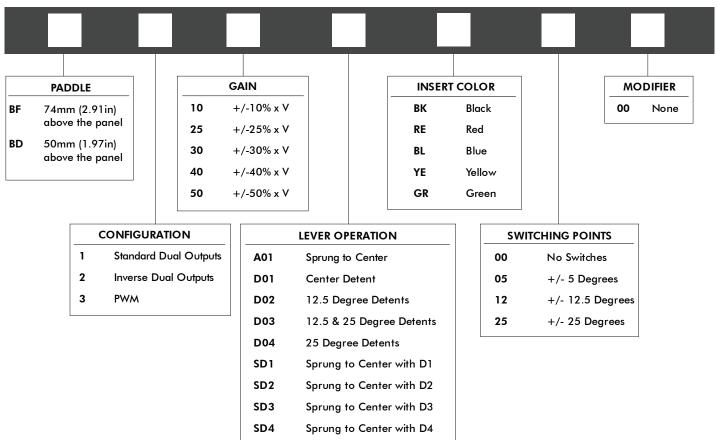
- □ Hall effect joystick and switch function □ IP67 sealed
- Sculpted ergonomic design
- □ Next generation Hall effect technology □ Available with color-coded inserts
- □ 5V operation dual redundant outputs as standard
- □ Two lever height variants
- Industry standard connector

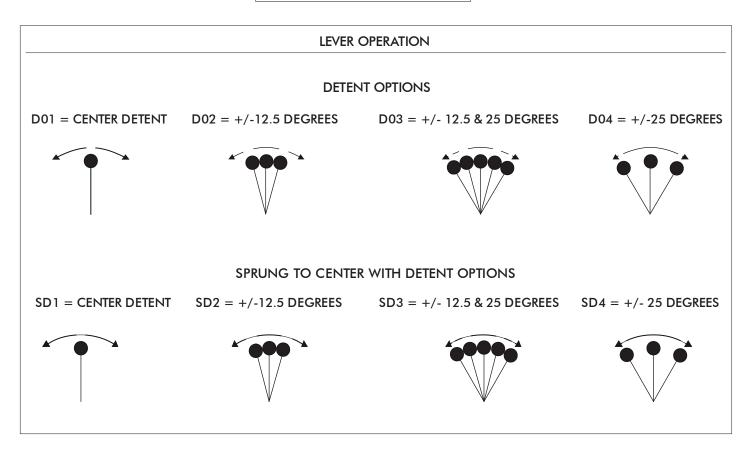
- Sprung and detent lever options
- EMC & Magnetically shielded
  - analog or PWM outputs
- □ Effectively zero below panel depth
- End stackable mounting



## Paddle controllers

### OPTION SELECTION





## Paddle controllers

SPECIFICATIONS

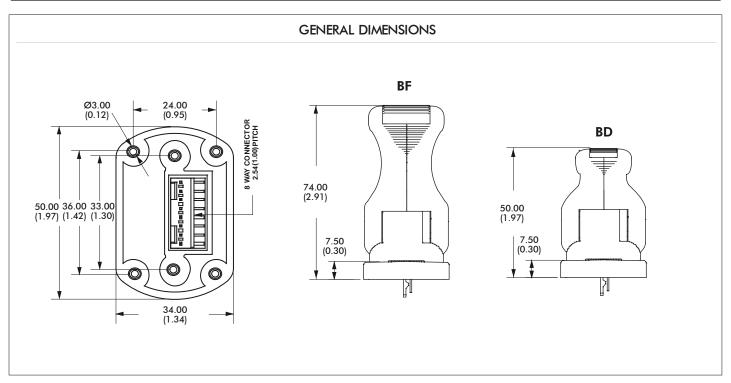
MECHANICAL	
Materials Employed	<ul> <li>Polyetherimide, Polycarbonate, Stainless Steel</li> </ul>
Weight	– 50g
Mechanical Operating Angle	– +/- 25 Degrees
Max Load to Mechanism	<ul> <li>Vertical: IK08 (BSEN62262:2002)</li> </ul>
	Horizontal: 75N (16.86lbf)
	ELECTRICAL
Gain (Output Voltage Span)	- +/-10% x V to +/-50% x V
Output at Center	– V/2 +/- (5% x Gain)
Power Supply	<ul> <li>5V +/-0.5V Transient free</li> </ul>
Switch Outputs	<ul> <li>Open Drain, pulled high within control via 1K5 to 5V,</li> </ul>
	and smoothed to 0V with 100nF
Sensor Type	– Hall effect
Current Consumption	– <20mA
Loads	<ul> <li>Minimum 10K, preferred 100K+</li> </ul>
	ENVIRONMENTAL
Storage	<ul> <li>-40°C to 70°C (-40°F to 158°F)</li> </ul>
Operating Temperature	– -25℃ to 70℃ (-13℃ to 158℃)
Seal Above Panel	<ul> <li>IP67 (Gasket fitted as standard)</li> </ul>
EMC Emissions	<ul> <li>Complies with EN 61000-6-3:2001 CISPR 22:2005 Class</li> </ul>
	B 30MHz - 11GHz
Life Cycles	<ul> <li>5 million cycles sprung version only. Detents rated to</li> </ul>
	2 million cycles
ESD	<ul> <li>Complies with EN61000-4-2 (extended)</li> </ul>
	+/-8KV (20 contacts) & +/-15KV (20 air discharges)
EMC Immunity	<ul> <li>100V/m, 80MHz-2.7GHz, 1KHz 80% sine wave</li> </ul>
	modulation, EN 61000-4-3 (extended)
Vibration	<ul> <li>100Hz - 200Hz @ 0.13g<sup>2</sup>/Hz, total 3.6gRMS (1 Hour in</li> </ul>
	each of the three mutually perpendicular axes)

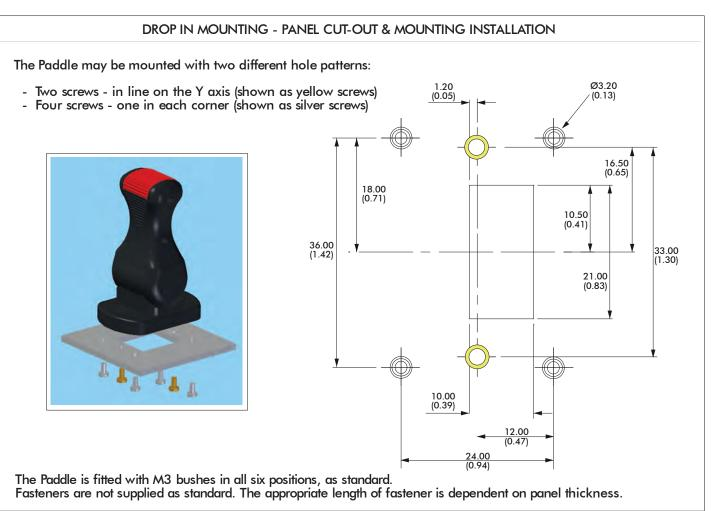
All parameters shown are based on a standard configuration and are provided for guidance only. Please refer to Apem for assistance on how to achieve the best performance from your chosen configuration.



## Paddle controllers

DIMENSIONAL DRAWINGS





NOTE: All dimensions in mm/(inch).

## Paddle controllers

#### MECHANICAL & CONNECTION INFORMATION

#### MECHANISM

The brand new mechanism design has been developed for strength and long life while retaining a superb feel.

#### SPRUNG TO CENTER

The lever springs back to the center position when released.

#### DETENTPOSITIONS

The lever 'clicks' into a number of preset positions. The internal switches can be configured to trigger at two of these points

DETENT POSITIONS WITH SPRUNG TO CENTER The lever 'clicks' into a number of preset positions and springs back to its center position when released.


CONNECTIONS The Paddle is fitted, as standard, with an industry standard 2.54mm pitch 8 way connector.

#### CONNECTIONS

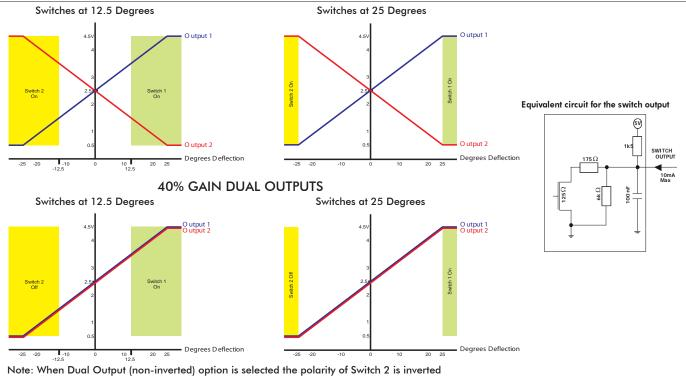
PIN 1: 5V

Paddles are supplied with an eight way connector as standard.

- PIN 2: Switch 1(+) PIN 3: 0V PIN 4: Analog/PWM output 1
- PIN 5: Analog/PWM ouptut 2 PIN 6: 0V PIN 7: Switch 2 (-) PIN 8: 5V



#### BF SERIES OUTPUT CHARACTERISTICS - 40% GAIN DUAL INVERSE OUTPUTS



Note: The company reserves the right to change specifications without notice

### Paddle controllers

CONFIGURATION OPTIONS

#### OUTPUT OPTIONS

The BF Series Paddle is configured as two "electrical" controls in one mechanical package. The Paddle operates from 5V and provides two proportional outputs. The second output is accurate to the first within +/-3% of the power supply. The power supply for the secondary output is also completely independent. Customers may choose their preference of voltage outputs (gains).

The secondary output can be of the same or inverse polarity to the primary wiper. For example, with a secondary inverse output, the first and second outputs can be summed and compared to zero to verify that the joystick is operating correctly. Paddles having two identical outputs of the same polarity may be used to drive two identical dual redundant circuits.

There are also two Hall effect switches that trigger at pre-determined lever positions.

The BF Series Paddle may be specified with a variety of PWM output options. For more details on available PWM options please refer to Apem.

#### ADDITIONAL OUTPUT INFORMATION

#### SELECTABLE SWITCHING POINTS

The Paddle incorporates two Hall effect switches. The angle of the lever at the switch trigger point can be selected when ordering.

If no switches are specified then the output on pins 2 and 7 will be unused.

The outputs are configured as 'open drain' type with a 1K5 pull up resistor to 5V.

#### GAIN OPTIONS

The voltage output on the wiper, at full scale deflection is determined by the gain. The gain is expressed as a percentage of the voltage supplied. Therefore (assuming a 5V supply) a Paddle specified with +/- 25% gain would yield 1.25V at South, 2.5V at center and 3.75V at North. A range of gain options are available as standard. All controls are supplied pre-set and no further calibration is needed throughout the lifetime of operation.

#### OUTPUT IMPEDANCE

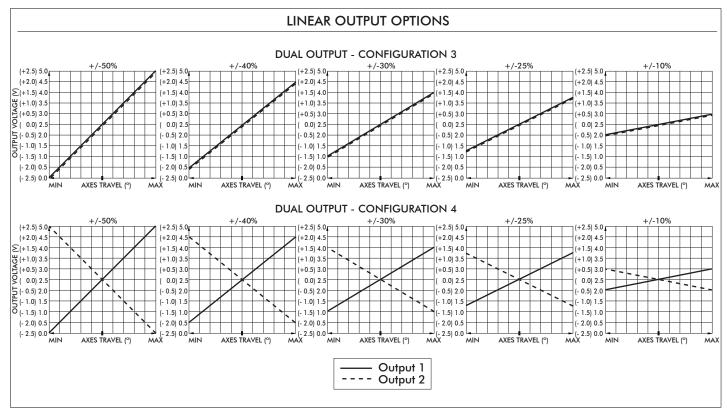
The voltage outputs at center and at each end of travel are specified across an infinite load, with no current flowing. The output impedance specified in the electrical specification should be taken into account when designing a system. Load resistance of less than 10K Ohms is not recommended.

#### HANDLE OPTIONS

The BF Series offers two standard handle options. The taller (74mm) handle provides the most ergonomic solution while the shorter (50mm) is best suited to hand held applications where a minimized height is preferred. The taller lever is supplied with the top insert prefitted, however the shorter lever may be specified with no insert fitted and the snap in inserts supplied loose for ease of customer integration.

## Paddle controllers

### APPLICATION DETAILS



#### POWER SUPPLY

The BF Series is designed to be powered by a regulated 5V+/- 0.5V power supply. The outputs are ratiometric, making a stable, noise free, power supply essential. The power supply to the joystick should be carefully regulated to be within tolerance. Should the power supply change outside of the specified tolerances, permanent damage may occur.

#### MAGNETIC IMMUNITY AND SYSTEM DESIGN

The BF Series incorporates internal magnetic screening to minimize the effect of external magnetic fields. Mounting or operating the Paddle close to strong magnetic fields is not recommended. System designers should follow best practice when incorporating the BF Series Paddle into their products. Care should be taken to decouple the power supply properly and to employ adequate EMC shielding.

#### MOUNTING

When mounting the Paddle, care should be taken to site it in a position that does not make it vulnerable to damage when in use. If the Paddle is intended for use in a handheld enclosure then care must be taken to protect the Paddle from damage caused by dropping. Basic precautions such as mounting it at the lightest end of the enclosure so it doesn't hit the ground first or by protecting it with a guard should always be implemented for long term reliability. The body of the Paddle, on the underside of the panel, must not be subject to water spray, excessive humidity or dust.

